

# **Contents**

1	INTRODUCTION	3
1.1	Our business	3
1.2	2020 Network and metering charges	5
1.3	Network pricing objectives and principles	6
1.4	Summary of changes	7
2	TARIFF CLASSES AND DETAILS	9
2.1	Tariff classes	9
3	STANDARD CONTROL SERVICE CHARGES	11
3.1	Distribution charges	11
3.2	Designated pricing proposal charges	15
3.3	Jurisdictional scheme charges	15
3.4	Indicative prices for 2020	15
3.5	Comparison of 2020 Proposed and Indicative Network Tariffs	16
4	ALTERNATIVE CONTROL SERVICES	17
4.1	Tariff classes	17
4.2	Compliance with the AER determination	17
4.3	Metering tariff class side constraints	18
4.4	Public lighting operation, maintenance and replacement	19
Α	STANDARD CONTROL SERVICE CHARGES	20
В	ALTERNATIVE CONTROL SERVICE CHARGES	38
С	GLOSSARY	53
D	COMPLIANCE CHECKLIST	55
F	ATTACHMENTS	58

## 1 Introduction

This document, its appendices and attachments comprise our 2019 Pricing Proposal (pricing proposal) to the Australian Energy Regulator (AER). It covers all of our direct control services for 2019 in accordance with the National Electricity Rules (Rules) and the AER's Final Decision on Powercor's Distribution Determination for the 2016 to 2020 regulatory control period.

Direct control services are divided into two subclasses:

- standard control services network charges; and
- alternative control services metering, public lighting and various customer requested service charges.

### 1.1 Our business

We are the most efficient and reliable regional and rural electricity network in Australia, and are one of Victoria's five electricity distributors. We own and manage assets that deliver electricity to more than 840,000 homes and businesses across Melbourne's outer western suburbs, and central and western Victoria.

In servicing Victoria, our primary responsibility is planning, building, operating and maintaining the 'poles and wires' — a strategic community asset and core component of Victoria's energy infrastructure. We seek to do this in a safe, reliable, efficient and prudent manner.

We connect residential and commercial customers to a safe and reliable electricity supply. Our key activities include:

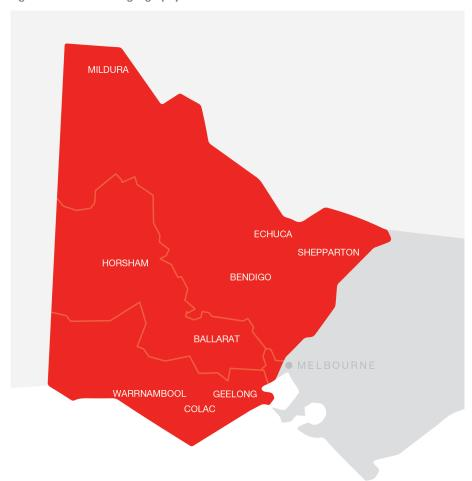
- maintaining network safety and reliability to meet the current power supply needs of our customers;
- extending and upgrading the network so that the future power supply needs of customers are met when required;
- operating the network on a day to day basis;
- connecting new customers to the network;
- maintaining the public lighting system;
- · reading electricity meters; and
- providing meter data to retailers.

Our electricity distribution network is vast and complex, covering more than 150,000 square kilometres and traversing difficult and remote terrain in some parts of the state.

Figure 1.1 Powercor facts and figures



Figure 1.2 Powercor geography



### 1.2 2020 Network and metering charges

Network tariffs cover the cost of transporting electricity from the generator through the transmission and distribution networks to our customers' homes or businesses.

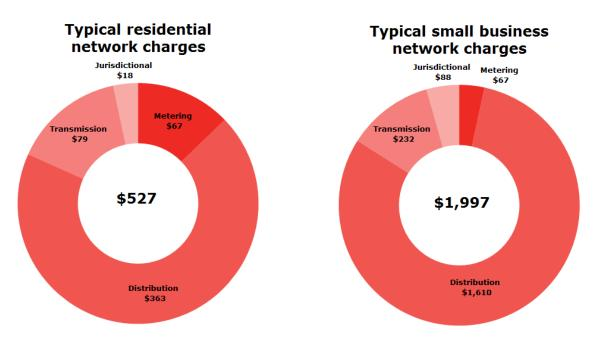
Network charges comprise:

- Distribution use of System (DUOS) charges relate to the cost to deliver electricity to your home or business via Powercor's distribution network.
- Transmission use of System (**TUOS**) charges<sup>1</sup> reflect the cost to transport electricity over the high voltage network.
- Jurisdictional charges recover jurisdictional scheme costs (JUOS), which are currently limited to the Premium Feed-in Tariff (PFIT).

Metering tariffs cover the cost of the meter installation, maintenance and meter data services.

We pass network and metering charges on to electricity retailers, who in turn pass them on to customers via electricity bills.

Figure 1.3 Powercor typical network charges (GST exclusive)<sup>2</sup>



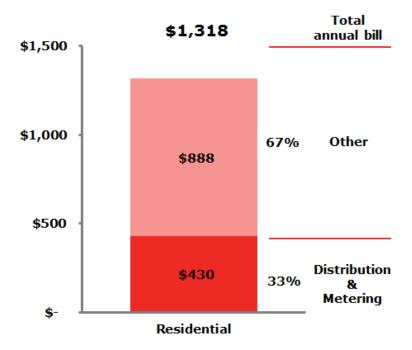
These charges form the network charge component of a customer's bill. Other charges which include wholesale, environmental, retail costs and retail margin make up the other, more significant component of a customer's bill

For example, as seen below, an average residential customer's bill is comprised of 33% distribution and metering charges.

<sup>&</sup>lt;sup>1</sup> Transmission charges are referred to as designated pricing proposal charges (DPPC) under the Rules.

<sup>&</sup>lt;sup>2</sup> Network charges are based on a typical residential customer on a 2020 single rate tariff consuming 4,000 kWh pa, and a typical small business customer on a 2020 single rate tariff consuming 20,000 kWh pa.

Figure 1.4 Powercor residential charges (GST exclusive)<sup>3</sup>



### 1.3 Network pricing objectives and principles

Network tariffs should reflect the efficient costs of providing network services to retail customers.

Our tariffs must comply with the following pricing principles:

- for each tariff class, the revenue expected to be recovered must lie on or between stand-alone and avoidable cost;
- each tariff must be based on the long run marginal cost of providing the service;
- the revenue expected to be recovered from each tariff must reflect the total efficient costs of serving customers and the total revenue should be in accordance with the relevant distribution determination;
- we must consider the impact on retail customers of changes in tariffs from the previous regulatory year;
- our tariffs must be reasonably capable of being understood by customers; and
- our tariffs must comply with the Rules and all applicable regulatory instruments.

On 14 April 2016, changes to the Victorian AMI Tariffs Order were gazetted which only allow a cost-reflective demand tariff to be opt-in for residential and small business customers using less than 40 MWh per annum. The Tariffs Order continues to require us to offer residential customers a flat tariff and a common form flexible time-of-use tariff.

<sup>&</sup>lt;sup>3</sup> Based on the Victorian default offer for 2019 with network and metering charges updated to 2020 proposed charges.

On 12 September 2017 changes to the Victorian AMI Tariffs Order were gazetted which allow medium customers to opt out of a cost reflective flexible AMI retail tariff. This has applied since 1 January 2018.

### 1.4 Summary of changes

In 2020 we propose to transfer all customers on the two-rate controlled load tariff (D2OP), the Docklands two-rate controlled load tariff (D2DKOP) and the hot water interval tariff (D3HW) to the dedicated circuit tariff (DD1). Provided these tariffs have the same rates in 2019, there is no bill impact.

Below, we discuss price movements from 2019 to 2020.

### 1.4.1 Price movements from 2019

Tariff structures over 2017-2020 were proposed in our amended *Revised Tariff Structure Statement* and approved by the AER. Our aim in developing these tariffs was to reduce long-term average charges for using our network by promoting efficient network investment and utilisation.

As reflected in the below table, between 2019 and 2020 tariffs generally increased, albeit marginally.

Table 1.1 Network price movement from 2019 to 2020

Netw	ork tariff	Fixed charge	Peak energy rate	Shoulder energy rate	Off peak energy rate	Demand rate
Resid	ential flat	<b>1</b>	<b>↑</b>			
Resid	ential ToU	<b>↑</b>	<b>↑</b>		<b>↑</b>	
Resid	ential flexible pricing	<b>↑</b>	<b>↑</b>	<b>↑</b>	<b>↑</b>	
Resid	ential demand	<b>↑</b>	1			1
Contr	olled load				<b>↑</b>	
Small	business flat	<b>↑</b>	<b>1</b>			
Small	business ToU	<b>1</b>	<b>1</b>		<b>1</b>	
Small business flexible pricing		<b>↑</b>	<b>↑</b>	<b>↑</b>	<b>↑</b>	
Small	business demand	<b>1</b>	1			<b>1</b>
Medium business demand		<b>↑</b>	. ↓			1
LLV b	usiness (kVA)	<b>1</b>	<b>1</b>		<b>1</b>	<b>1</b>
HV bı	usiness (kVA)	<b>↑</b>	<b>↑</b>		<b>↑</b>	<b>↑</b>
Sub-t	ransmission (kVA)	<b>↑</b>	<b>↑</b>		<b>↑</b>	<b>↑</b>
Leger	nd					
<b>↑</b>	Increase relative to the prior year					
<b>\</b>	Decrease relative to the prior year					
<b>→</b>	No change relative to	the prior year				
	A blank cell indicates	that the corres	sponding charging p	parameter is not a	applicable for a pa	rticular tariff.

Our 2020 network tariffs are set out in Appendix A.

# 2 Tariff classes and details

This section details our tariff classes and customer groups.

### 2.1 Tariff classes

The grouping of customers into standard control service tariff classes must take into account the following factors:

- the nature and extent of their usage;
- the nature of their connection to the network, such as the voltage of connection; and
- the type of meter installed at the premises.

We do not distinguish between customers with micro-generation and those without, in either the network tariff or network tariff class.

An important consideration in establishing tariff classes is to reduce the complexity of the overall arrangement by grouping customer tariffs with a similar connection and usage profile together on an economically efficient basis.

We have categorised standard control services customer tariffs into five tariff classes which remain unchanged from the previous year.

- low voltage residential;
- · low voltage business, including unmetered supplies;
- large low voltage;
- · high voltage; and
- sub-transmission.

The principles of assignment or reassignment of retail customers between tariff classes is outlined in Attachment 14, section D of the AER's final decision.

Figure 2.1 Tariff classes

Tariff class	Typical customer	Supply voltage	Annual consumption
Low voltage residential	Residential	< 1000 V	< 60MWh
Low voltage	Small commercial	< 1000 V	< 60MWh
business	Medium business	< 1000 V	> 60 MWh
Large low voltage	Large commercial	< 1000 V	N/A
High voltage	Industrial	1 kV – 66 kV	N/A
Sub-transmission	Large industrial	≥66 kV	N/A

Note that the kVA tariff policy, which involves the calculation of 12-month rolling maximum demand, applies to low voltage large, high voltage large and sub-transmission large tariff classes. Further details of how this is calculated is detailed in Appendix A.

# 3 Standard control service charges

This chapter demonstrates how our network tariffs for 2020 comply with the requirements of the Rules and the final determination in respect of the control mechanism and pricing principles.

Our final network charges are bundled charges that encompass the following charges, which are described in detail in the following sections:

- distribution charges;
- · designated pricing proposal charges; and
- recovery of jurisdictional scheme amounts.

### 3.1 Distribution charges

### 3.1.1 Control mechanism

For the 2016-2020 regulatory control period, our standard control services are subject to a revenue cap form of control. Attachment 1 of the AER's final decision contains the annual revenue requirements (ARR) for each year of the 2016-2020 regulatory control period. When calculating the ARRs for each year, the AER takes into consideration the various costs facing the service provider and the trade-offs and interactions between these costs and service quality over time.

The distributor must propose prices and quantity estimates for a particular year and demonstrate that they do not result in expected revenue which exceeds the total annual revenue allowance for that year. This includes a true-up for any under or over recovery of revenue in prior years.

### 3.1.2 Volume forecast methodology

The following methodology was used to forecast volumes for the 2020 pricing proposal:

- Extracted the last 12 consecutive months of actual volumes by tariff and tariff component;
- Adjusted the energy volumes to reflect a POE 50 (weather normal) year;
- Escalated volumes proportionately with forecast customer growth by tariff from actual to CY 2020; and
- Reduced residential and business energy volumes to allow for the impact of forecast new solar PV installations.

### 3.1.3 2020 prices for standard control services

Attachment 14 of the AER's final decision sets out the formula for calculating the total annual revenue allowance (TAR). The derivation of the TAR constraint is summarised in the table below.

Table 3.1 Total allowable revenue criteria summary

Criterion	2020 value (\$,000)
Adjusted annual smoothed revenue requirement for the year before the regulatory year t ( $AAR_{t-1}$ )	662,018
Annual percentage change in the Australian Bureau of Statistics' Consumer Price Index ( $\Delta  extit{CPI}_t$ )	1.59%
X factor for each year of the 2016-2020 regulatory control period as determined in the PTRM $(X_t)$	-2.40%
S factor determined in accordance with the service target performance incentive scheme $(S_t)$	0.36%
Adjusted annual smoothed revenue requirement for regulatory year t $(AAR_t)$	691,163
Annual adjustment f-factor scheme amount ( $m{I_t}$ )	995
Final carryover amount from prior regulatory period from the Demand Management Incentive Scheme $(T_t)$	0
Incorporates the recovery of license fee charges, under or over-recovery of DUoS charge revenue and AER approved pass through for direct control services ( $B_t$ )	-4,629
Total annual revenue ( $TAR_t$ )	687,529

### 3.1.4 Tariff class side constraints

The side constraint formula applied to the weighted average revenue raised for each tariff class for this regulatory control period is set out in Attachment 14 of the AER's final decision. The evaluation of the side constraint for 2020 is set out in the table below.

Table 3.2 Side constraint criteria summary

Criterion	<b>2019</b> value
Annual percentage change in the Australian Bureau of Statistics' Consumer Price Index ( $\Delta  extbf{CPI}_t$ )	1.59%
X factor for each year of the 2016-2020 regulatory control period as determined in the PTRM $(X_t)$	-2.40%
S factor determined in accordance with the service target performance incentive scheme $(S_t)$	0.36%
Annual percentage change from the f–factor scheme amount ( $m{I_t}$ )	-0.56%
Annual percentage change from the final carryover amount from the application of the Demand Management Incentive Scheme from the 2011-15 regulatory period ( $T_t$ )	0.00%
Incorporates the annual percentage change of the recovery of license fee charges, under or over-recovery of DUoS charge revenue and AER approved pass through for direct control services ( $B_t$ )	1.00%
Maximum allowable tolerance	2.00%
Side constraint	6.93%

### Weighted average revenue

To demonstrate compliance with the side constraint formula, the following table sets out the expected weighted average revenue for standard control services and the per cent change from 2019 to 2020 for each tariff class.

Table 3.3 Weighted average revenue

Tariff class	2019	2020	% change
	$p_{t-1}q_t$ \$'000	$p_t q_t$ \$'000	
Residential	275,456	292,712	6.26%
Small commercial	156,549	163,140	4.21%
Large low voltage	158,378	168,555	6.43%
High voltage	53,468	53,880	0.77%
Sub-transmission	8,623	9,084	5.35%

### 3.1.5 Compliance with pricing principles

This section demonstrates our compliance with the pricing principles set out in clause 6.18.5 of the Rules, which require us to ensure that the revenue recovered for each tariff class lies between:

- an upper bound, representing the stand-alone cost of serving customers who belong to that class; and
- a lower bound, representing the avoidable cost of not serving those customers.

The stand-alone and avoidable cost methodologies are used to calculate the revenues for each standard control service tariff class associated with each cost methodology. These costs are compared with the weighted average revenue derived from our proposed tariffs.

These two categories of cost may be defined as follows:

- the stand-alone cost comprises of both the capital and operating costs of service provision. The stand-alone
  network capital cost for each tariff class was derived from an estimate of the proportions of the cost of
  providing network infrastructure that would need to remain in place to service the load in each tariff class if
  the other tariff classes were no longer required to be supplied. The stand-alone operating cost for a tariff
  class has been estimated as the total of all operating cost less the avoidable operating costs of serving all the
  other tariff classes; and
- the avoidable cost for a tariff class is defined as the cost that would be avoided should the distribution business no longer serve that specific tariff class (whilst all other tariff classes remain supplied). If a tariff class were to be charged below the avoidable cost, it would be economically efficient for the business to stop supplying that tariff class as the associated costs would exceed the revenue obtained from the customer. Further, where avoidable costs are higher than revenue recovered, the associated tariff levels may also result in inefficient levels of consumption, which therefore provides a rationale for having avoidable costs as a lower bound.

### 3.1.6 Long run marginal costs

Long run marginal cost (LRMC) is a measure of the change in the forward looking costs as output increases when all factors of production including plant and equipment are variable. The LRMC for electricity distribution will

relate broadly to the annualised cost of augmenting capacity (at a particular voltage, location, and time), generally per unit of additional capacity provided.

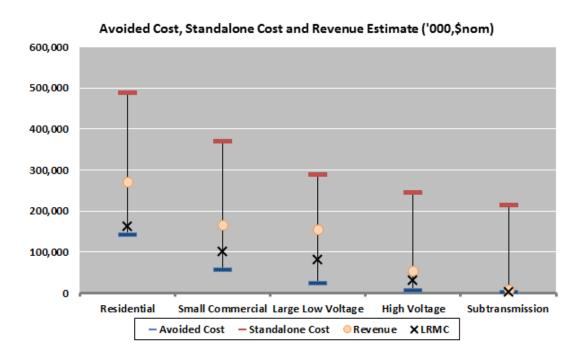
We have estimated our LRMC for each tariff class by annualising the cost of augmenting capacity (measured by the marginal cost of reinforcement) and scale growth in operating and maintenance costs associated with network augmentation, per unit of additional capacity provided.

### 3.1.7 Revenue lies between stand-alone and avoidable costs

A comparison of the 2020 stand-alone costs, avoidable costs, LRMC and distribution revenue for our tariff classes is shown in the following figure, and demonstrates that our recorded revenue for each tariff class lies within the boundaries described above. Of note:

- The 2020 distribution revenue for each network tariff class fall within the bounds of the stand-alone and avoidable costs and hence are subsidy-free; and
- Demonstrating our cost efficiency, the LRMC of each tariff class yields a cost that does not vary greatly from that expected to be recovered through the 2020 distribution revenue

Figure 3.1 Costs and revenue comparison



### 3.2 Designated pricing proposal charges

### 3.2.1 Maximum revenue control

Designated pricing proposal charges (**DPPC**) recover the payments we make for transmission charges, avoided transmission payments and inter-distributor payments as well as under and over recovery of TUoS revenue.

The table below summarises the calculation of the 2020 maximum revenue for DPPC.

Table 3.4 DPPC maximum revenue for 2020

Revenue item	2020 value (\$,000)
Transmission, avoided transmission and inter-distributor charges	176,491
Unders and overs amount	13,413
Total DPPC revenue	189,905

### 3.3 Jurisdictional scheme charges

### 3.3.1 Jurisdictional scheme eligibility

The Victorian Premium Feed-in tariff (**PFIT**) scheme is a jurisdictional scheme.

The key principle of our jurisdictional scheme tariff methodology is that the total jurisdictional scheme revenue allocated to network tariffs aligns with the total estimated charge to be paid by us, adjusted for any overs and unders from previous regulatory years and also adjusted for the time value of money.

#### 3.3.2 Maximum revenue control

The table below summarises the calculation of the 2020 maximum revenue for jurisdictional schemes.

Table 3.5 Jurisdictional schemes maximum revenue for 2020

Revenue item	2020 value (\$,000)
Premium feed-in-charges charges	26,000
Unders and overs amount	7,931
Total jurisdictional schemes revenue	33,931

### 3.3.3 Charging parameters

Our jurisdictional scheme recovery tariffs are included in the bundled Network Use of System (**NUoS**) tariffs. The charging parameters associated with jurisdictional scheme cost recovery tariffs are shown in Section A of this pricing proposal.

Jurisdictional scheme cost recovery charges are billed at the same frequency as the relevant tariff for standard control services.

### 3.4 Indicative prices for 2020

The indicative pricing levels for 2021 cannot be shown as 2020 is the last year of current regulatory period.

### 3.5 Comparison of 2020 Proposed and Indicative Network Tariffs

It is necessary to demonstrate that our Indicative pricing schedules approved in the previous year align with our currently proposed network tariffs. Where the variance exceeds a materiality threshold an explanation is necessary to support the change. We have nominated a materiality threshold of 10 per cent for this purpose.

Table 3.6 Comparison of 2020 Proposed & Indicative Tariffs

Tariff class	Tariff	Variance explanation
Low Voltage Small Residential	Residential Docklands flexible	In 2019 we have proposed to more closely align the prices for Docklands and non-Docklands based customers. This transition will occur incrementally and facilitate tariff structure simplification in the future.

# 4 Alternative control services

Alternative control services can be broadly divided into:

- ancillary alternative control services which includes both fee-based and quoted charges;
- metering services; and
- public lighting services.

### 4.1 Tariff classes

Metering tariff classes are:

- single phase meter;
- three phase direct connected meter; and
- three phase CT connected meter.

We have constituted a single separate tariff class named 'public lighting alternative control services'.

We have constituted a single separate tariff class named 'ancillary alternative control services'. This single tariff class has been defined to encompass all fee-based and quoted services.

### 4.2 Compliance with the AER determination

The control mechanism equation applicable to our alternative control services tariff class for the current regulatory control period is set out in Attachment 16 of the AER's final decision. Appendix B of this pricing proposal sets out the alternative control services charges.

The structure of the tariffs disclosed in Appendix B has been set for the 2016-2020 regulatory control period and we do not expect this structure to change. However, each year as part of the Annual Pricing Submission, tariffs are adjusted by an X factor and CPI which was approved by the AER in its final decision. Adjustments outside of those determined in the final decision are not expected during the regulatory period.

### 4.2.1 Ancillary services form of control

The derivations of control formulas for ancillary services set out in Attachment 16 of the AER's final decision are produced below:

Table 4.1 AER final decision on X factors for each year of the 2016-2020 regulatory control period (percent)

Year	2017	2018	2019	2020
X factor	-0.37	-0.79	-0.96	-1.02

Source: AER

### 4.2.2 Metering form of control

The derivations of control formulas for metering set out in Attachment 16 of the AER's final decision is produced below.

Table 4.2 Metering revenue criteria summary

Criterion	2020 value (\$,000)
Annual revenue requirement for year preceding t $(AR_{t-1})$	62,236
Annual percentage change in the Australian Bureau of Statistics' Consumer Price Index ( $\Delta  extbf{CPI}_t$ )	1.59%
X factor for each year of the 2016-2020 regulatory control period as determined in the PTRM ( $X_t$ )	8.53%
Adjusted Annual Smoothed Metering Revenue for year t $(AR_t)$	57,831
Sum of annual adjustment factors in year t as calculated in the unders and overs account $(B_t)$	-556
Total annual revenue for annual metering charges $(TARM_t)$	57,275

Metering prices are shown in Appendix B.

### 4.3 Metering tariff class side constraints

The derivations of side constraint formula the AER has determined for us to apply to our metering services set out in Attachment 16 of the AER's final decision is reproduced below.

Table 4.3 Metering side constraint summary

Criterion	2020 value
Annual percentage change in the Australian Bureau of Statistics' Consumer Price Index $(\Delta \emph{CPI}_t)$	1.59%
X factor for each year of the 2016-2020 regulatory control period as determined in the PTRM $(X_t)$	0.00%
Annual percentage change for the unders and overs recoveries relating to AMI actual revenues and actual costs incurred in 2014 and 2015 $(T_t)$	0.00%
Annual percentage change from the sum of annual adjustment factors in year t as calculated in the unders and overs account $(B_t')$	0.82%
Maximum allowable tolerance	2.00%
Side constraint	4.45%

### Weighted average revenue

To demonstrate compliance with the side constraint formula, the following table sets out the expected weighted average revenue for metering tariff classes and the per cent change from 2019 to 2020 for each tariff class.

Table 4.4 Weighted average revenue

Tariff class	2019 $p_{t-1}q_{t}$ \$'000	2020 $p_tq_t$ \$'000	% change
Single phase	50,424	46,487	-7.81%
Three phase direct connected meter	10,874	10,041	-7.66%
Three phase CT connected meter	771	747	-3.01%

### 4.4 Public lighting operation, maintenance and replacement

Our public lighting operation, maintenance and replacement 2020 prices are shown in Appendix B.

# A Standard control service charges

### A.1 Standard control services tariff schedules

Table A. 1 Network (NUoS) Tariff 2020

		Available to	- I		Demand Charge	25		Usage		Summe	r Time of Use	Tariffs	Non-Sumr	ner Time of I	Jse Tariffs
Network Tariff 2020	Code	new	Fixed	Jan-Dec	Dec-Mar	Apr-Nov	Anytime	Peak	Off-peak	Pk	Sh	Opk	Pk	Sh	Opk
		customers	\$ pa	\$/kVA pa	\$/kW/month	\$/kW/month	c/kWh	c/kWh	c/kWh	c/kWh	c/kWh	c/kWh	c/kWh	c/kWh	c/kWh
Residential Single Rate	D1	Yes	140	-	-	-	7.98	-	-	-	-	-	-	-	-
Climate Saver	D1CS	No	-	-	-	-	-	11.14	2.56	-	-	-	-	-	-
Climate Saver Interval	D3CS	No	-	-	-	-	-	11.14	2.56	-	-	-	-	-	-
Residential - Flexible Pricing	P13R	Yes	140	-	-	-	-	-	-	14.34	8.29	3.47	14.34	8.29	3.47
Residential Docklands - Flexible Pricing	P13RDK	Yes	140	-	-	-	-	-	-	14.34	8.29	3.47	14.34	8.29	3.47
Climate Saver - Flexible Pricing	P13RCS	No	-	-	-	-	-	-	-	11.14	-	-	2.56	-	-
Docklands single rate	P1DK	Yes	140	-	-	-	7.98	-	-	-	-	-	-	-	-
Residential Two Rate 5d	D2	No	140	-	-	-	-	13.72	3.46	-	-	-	-	-	-
Docklands Two Rate 5d	D2DK	No	140	-	-	-	-	13.72	3.24	-	-	-	-	-	-
Residential Interval	D3	No	140	-	-	-	-	13.72	3.46	-	-	-	-	-	-
Dedicated circuit <sup>(1)</sup>	DD1	Yes	-	-	-	-	-	-	2.56	-	-	-	-	-	-
Residential Demand	DD	Yes	140	-	11.09	3.70	3.74	-	-	-	-	-	-	-	-
Newstead Residential Trial <sup>(2)</sup>	DDNEW	Yes	390	-	2.22	2.22	-	-	-	-	-	-	-	-	-
Non-Residential Single Rate	ND1	Yes	180		-	-	8.75	-	-	-	-	-	-	-	-
Non-Residential Flexible Pricing	P14G	Yes	180	-	-	-	-	-	-	13.95	4.63	3.62	13.95	4.63	3.62
Non-Residential Two Rate 5d	ND2	No	180	-	-	-	-	14.12	3.49	-	-	-	-	-	-
Non-Residential Interval	ND5	No	180	-		-	-	14.12	3.49	-	-	-	-	-	-
Non-Residential Two Rate 7d	ND3	No	180	-	-	-	-	12.50	3.49	-	-	-	-	-	-
Non-Residential Demand	NDD	Yes	180	-	14.79	4.93	4.36	-	-	-	-	-	-	-	-
Medium Business Demand	NDM	Yes	1,200	-	14.31	7.15	-	4.41	4.41	-	-	-	-	-	-
Public Lighting	PL2	Yes	-	-	-	-	-	16.18	4.88	-	-	-	-	-	-
Medium Business Opt-out <sup>(3)</sup>	NDMO	Yes	1,200	-	-	-	-	15.20	5.16	-	-	-	-	-	-
Large low Voltage	LLV	Yes	8,800	119.99	-	-	-	4.67	2.47	-	-	-	-	-	-
High Voltage	HV	Yes	49,600	102.57	-	-	-	2.85	1.09	-	-	-	-	-	-
High Voltage Docklands	HVD	Yes	45,300	96.65	-	-	-	2.66	1.03	-	-	-	-	-	-
Subtransmission	ST	Yes	262,600	26.26	-	-	-	2.80	0.85	-	-	-	-	-	-

Note:

- (1) customers must already be on the equivalent primary tariff
- (2) Newstead Residential Trial is restricted to residential customers located in postcode 3462
- (3) available to non-residential customers consuming less than 160 MWh per annum

Table A. 2 Distribution (DUoS) Tariff 2020

		etd	ı	Demand Charge	es		Usage		Summe	r Time of Use	e Tariffs	Non-Sumr	ner Time of l	Jse Tariffs
Distribution Tariff 2020	Code	Fixed	Jan-Dec	Dec-Mar	Apr-Nov	Anytime	Peak	Off-peak	Pk	Sh	Opk	Pk	Sh	Opk
		\$ pa	\$/kVA pa	\$/kW/month	\$/kW/month	c/kWh	c/kWh	c/kWh	c/kWh	c/kWh	c/kWh	c/kWh	c/kWh	c/kWh
Residential Single Rate	D1	140	-	-	-	5.57	-	-	-	-	-	-	-	-
Climate Saver	D1CS	-	-	-	-	-	7.90	1.57	-	-	-	-	-	-
Climate Saver Interval	D3CS	-	-	-	-	-	7.90	1.57	-	-	-	-	-	-
Residential - Flexible Pricing	P13R	140	-	-	-	-	-	-	10.27	5.80	2.24	10.27	5.80	2.24
Residential Docklands - Flexible Pricing	P13RDK	140	-	-	-	-	-	-	10.27	5.80	2.24	10.27	5.80	2.24
Climate Saver - Flexible Pricing	P13RCS	-	-	-	-	-	-	-	7.90	-	-	1.57	-	-
Docklands single rate	P1DK	140	-	-	-	5.57	-	-	-	-	-	-	-	-
Residential Two Rate 5d	D2	140	-	-	-	-	9.81	2.23	-	-	-	-	-	-
Docklands Two Rate 5d	D2DK	140	-	-	-	-	9.81	2.07	-	-	-	-	-	-
Residential Interval	D3	140	-	-	-	-	9.81	2.23	-	-	-	-	-	-
Dedicated circuit <sup>(1)</sup>	DD1	-	-	-	-	-	-	1.57	-	-	-	-	-	-
Residential Demand	DD	140	-	8.19	2.73	2.44	-	-	-	-	-	-	-	-
Newstead Residential Trial <sup>(2)</sup>	DDNEW	390	-	1.64	1.64	-	-	-	-	-	-	-	-	-
Non-Residential Single Rate	ND1	180	-	-	-	7.15	-	-	-	-	-	-	-	-
Non-Residential Flexible Pricing	P14G	180	-	-	-	-	-	-	11.62	3.60	2.73	11.62	3.60	2.73
Non-Residential Two Rate 5d	ND2	180	-	-	-	-	11.76	2.62	-	-	-	-	-	-
Non-Residential Interval	ND5	180	-	-	-	-	11.76	2.62	-	-	-	-	-	-
Non-Residential Two Rate 7d	ND3	180	-	-	-	-	10.37	2.62	-	-	-	-	-	-
Non-Residential Demand	NDD	180	-	12.72	4.24	3.37	-	-	-	-	-	-	-	-
Medium Business Demand	NDM	1,200	-	11.92	5.95	-	3.33	3.33	-	-	-	-	-	-
Public Lighting	PL2	-	-	-	-	-	16.18	4.88	-	-	-	-	-	-
Medium Business Opt-out <sup>(3)</sup>	NDMO	1,200	-	-	-	-	12.32	3.96	-	-	-	-	-	-
Large low Voltage	LLV	8,800	93.59	-	-	-	3.33	1.61	-	-	-	-	-	-
High Voltage	HV	49,600	57.44	-	-	-	1.60	0.61		-	-	-	-	-
High Voltage Docklands	HVD	45,300	54.12	-	-	-	1.49	0.58	-	-	-	-	-	-
Subtransmission	ST	262,600	5.09	-	-	-	0.54	0.16	-	-	-	-	-	-

Table A. 3 Transmission (TUoS) Tariff 2020

		etd	l l	Demand Charge	es		Usage		Summe	r Time of Use	e Tariffs	Non-Sumr	ner Time of I	Jse Tariffs
Transmission Tariff 2020	Code	Fixed	Jan-Dec	Dec-Mar	Apr-Nov	Anytime	Peak	Off-peak	Pk	Sh	Opk	Pk	Sh	Opk
		\$ pa	\$/kVA pa	\$/kW/month		c/kWh	c/kWh	c/kWh	c/kWh	c/kWh	c/kWh	c/kWh	c/kWh	c/kWh
Residential Single Rate	D1	-	-	-	-	1.97	-	-	-	-	-	-	-	-
Climate Saver	D1CS	-	-	-	-	-	2.80	0.55	-	-	-	-	-	-
Climate Saver Interval	D3CS	-	-	-	-	-	2.80	0.55	-	-	-	-	-	-
Residential - Flexible Pricing	P13R	-	-	-		-	-	-	3.63	2.05	0.79	3.63	2.05	0.79
Residential Docklands - Flexible Pricing	P13RDK	-	-	-		-	-	-	3.63	2.05	0.79	3.63	2.05	0.79
Climate Saver - Flexible Pricing	P13RCS	-	-	-	-	-	-	-	2.80	-	-	0.55	-	-
Docklands single rate	P1DK	-	-	-	-	1.97	-	-	-	-	-	-	-	-
Residential Two Rate 5d	D2	-	-	-		-	3.47	0.79	-	-	-	-	-	-
Docklands Two Rate 5d	D2DK	-	-	-	-	-	3.47	0.73	-	-	-	-	-	-
Residential Interval	D3	-	-	-	-	-	3.47	0.79	-	-	-	-	-	-
Dedicated circuit <sup>(1)</sup>	DD1	-	-	-	-	-	-	0.55	-	-	-	-	-	-
Residential Demand	DD	-	-	2.90	0.97	0.86	-	-	-	-	-	-	-	-
Newstead Residential Trial <sup>(2)</sup>	DDNEW	-	-	0.58	0.58	-	-	-	-	-	-	-	-	-
Non-Residential Single Rate	ND1	-	-	-	-	1.16	-	-	-	-	-	-	-	-
Non-Residential Flexible Pricing	P14G	-	-	-	-	-	-	-	1.89	0.59	0.45	1.89	0.59	0.45
Non-Residential Two Rate 5d	ND2	-	-	-	-	-	1.92	0.43	-	-	-	-	-	-
Non-Residential Interval	ND5	-	-	-	-	-	1.92	0.43	-	-	-	-	-	-
Non-Residential Two Rate 7d	ND3	-	-	-	-	-	1.69	0.43	-	-	-	-	-	-
Non-Residential Demand	NDD	-	-	2.07	0.69	0.55	-	-	-	-	-	-	-	-
Medium Business Demand	NDM	-	-	2.39	1.20	-	0.67	0.67	-	-	-	-	-	-
Public Lighting	PL2	-	-	-	-	-	-	-	-	-	-	-	-	-
Medium Business Opt-out <sup>(3)</sup>	NDMO	-	-	-	-	-	2.47	0.79	-	-	-	-	-	-
Large low Voltage	LLV	-	26.40	-	-	-	0.94	0.46	-	-	-	-	-	-
High Voltage	HV	-	45.13	-	-	-	1.25	0.48	-	-	-	-	-	-
High Voltage Docklands	HVD	-	42.53	-	-	-	1.17	0.45	-	-	-	-	-	-
Subtransmission	ST	-	21.17	-	-	-	2.26	0.69	-	-	-	-	-	-

Table A. 4 Jurisdictional Scheme (JUoS) Tariff 2020

		rid		Demand Charg	es		Usage		Summe	r Time of Use	e Tariffs	Non-Sum	ner Time of l	Use Tariffs
Jurisdictional Tariff 2020	Code	Fixed	Jan-Dec	Dec-Mar	Apr-Nov	Anytime	Peak	Off-peak	Pk	Sh	Opk	Pk	Sh	Opk
		\$ pa	\$/kVA pa	\$/kW/month	\$/kW/month	c/kWh	c/kWh	c/kWh	c/kWh	c/kWh	c/kWh	c/kWh	c/kWh	c/kWh
Residential Single Rate	D1	-			-	0.44	-	-	-	-	-	-	-	-
Climate Saver	D1CS	-			-	-	0.44	0.44	-	-	-	-	-	-
Climate Saver Interval	D3CS	-			-	-	0.44	0.44	-	-	-	-	-	-
Residential - Flexible Pricing	P13R	-			-	-	-	-	0.44	0.44	0.44	0.44	0.44	0.44
Residential Docklands - Flexible Pricing	P13RDK	-			-	-	-	-	0.44	0.44	0.44	0.44	0.44	0.44
Climate Saver - Flexible Pricing	P13RCS	-			-	-	-	-	0.44	-	-	0.44	-	-
Docklands single rate	P1DK	-			-	0.44	-	-	-	-	-	-	-	-
Residential Two Rate 5d	D2	-			-	-	0.44	0.44	-	-	-	-	-	-
Docklands Two Rate 5d	D2DK	-			-	-	0.44	0.44	-	-	-	-	-	-
Residential Interval	D3	-			-	-	0.44	0.44	-	-	-	-	-	-
Dedicated circuit <sup>(1)</sup>	DD1	-			-	-	-	0.44	-	-	-	-	-	-
Residential Demand	DD	-			-	0.44	-	-	-	-	-	-	-	-
Newstead Residential Trial <sup>(2)</sup>	DDNEW	-				-	-	-	-	-	-	-	-	-
Non-Residential Single Rate	ND1	-				0.44	-	-	-	-	-	-	-	-
Non-Residential Flexible Pricing	P14G	-			-	-	-	-	0.44	0.44	0.44	0.44	0.44	0.44
Non-Residential Two Rate 5d	ND2	-			-	-	0.44	0.44	-	-	-	-	-	-
Non-Residential Interval	ND5	-			-	-	0.44	0.44	-	-	-	-	-	-
Non-Residential Two Rate 7d	ND3	-			-	-	0.44	0.44	-	-	-	-	-	-
Non-Residential Demand	NDD	-			-	0.44	-	-	-	-	-	-	-	-
Medium Business Demand	NDM	-			-	-	0.42	0.42	-		-	-	-	-
Public Lighting	PL2	-			-	-	-	-	-	-	-	-	-	-
Medium Business Opt-out <sup>(3)</sup>	NDMO	-				-	0.41	0.41	-	-	-	-	-	-
Large low Voltage	LLV	-			-	-	0.40	0.40	-	-	-	-	-	-
High Voltage	HV	-			-	-	-	-	-	-	-	-	-	-
High Voltage Docklands	HVD	-				-	-	-	-	-	-	-	-	-
Subtransmission	ST	-			-	-	-	-	-	-	-	-		-

### **A.2 Charging Parameters**

This section is organised by tariff class and provides a description how each tariffs is structured differently according to the following charging parameters –fixed charge, energy, and demand.

### A.2.1 Low voltage residential tariffs

Table A. 5 Low voltage residential tariff charging parameters

		Fixed					Energy						Demand	
Charging param	eter	Standing charge	Anytime energy	Peak energy	Off-peak energy	Summer peak energy	Summer shoulder energy		Non-summer peak energy	Non-summer shoulder energy	Non-summer off-peak energy	Rolling peak demand	Summer demand	Non-summer demand
		\$ pa	c/kWh	c/kWh	c/kWh	c/kWh	c/kWh	c/kWh	c/kWh	c/kWh	c/kWh	\$/kVA pa	\$/kW/month	\$/kW/month
Single rate	D1	✓	✓											
Single rate	P1DK	✓	✓											
Florible actions	P13R	✓				✓	✓	✓	✓	✓	✓			
Flexible pricing	P13RDK	✓				✓	✓	✓	✓	✓	✓			
	D2	<b>✓</b>		✓	✓									
Time of use	D2DK	<b>✓</b>		✓	✓									
	D3	✓		✓	✓									
	D1CS			✓	✓									
Climate Saver	D3CS			✓	✓									
	P13RCS					✓			✓					
Controlled load	DD1				✓									
Cost-reflective	DD	✓	✓										✓	✓
Newstead Trial	DDNEW	✓								·			✓	✓

### A.2.2 Low voltage business tariffs

Table A. 6 Low voltage small business tariff charging parameters including unmetered supplies

		Fixed					Energy						Demand	
Charging param	eter	Standing charge	Anytime energy	Peak energy	Off-peak energy	Summer peak energy	Summer shoulder energy	peak energy	peak energy	Non-summer shoulder energy	off-peak energy	demand	demand	Non-summer demand
		\$ pa	c/kWh	c/kWh	c/kWh	c/kWh	c/kWh	c/kWh	c/kWh	c/kWh	c/kWh	\$/kVA pa	\$/kW/month	\$/kW/month
Single rate	ND1	✓	✓											
	ND2	✓		✓	✓									
Time of use	ND5	✓		✓	✓									
	ND3	✓		✓	✓									
Flexible pricing	P14G	<b>✓</b>				✓	✓	✓	✓	<b>✓</b>	<b>✓</b>			
Small business cost-reflective	NDD	<b>✓</b>	✓										✓	✓
Medium business cost-reflective	NDM	✓		✓	✓								✓	✓
Medium business opt-out	NDMO	✓		✓	✓									
Unmetered	PL2			✓	✓									

From 1 January 2018 the retailer of a business customer consuming more than 40 MWh per annum and less than 160 MWh per annum who has given notice to their retailer that they wish to cease being charged a retail demand charge, can request for the customer to be opted out from a network tariff with a demand charge. The customer will be reassigned to the medium business opt-out tariff with zero demand charge.

### A.2.3 Large business tariffs

Table A. 7 Large low voltage kVA demand tariff charging parameters

		Fixed					Energy						Demand	
Charging param	eter	Standing charge	Anytime energy	Peak energy	Off-peak energy	Summer peak energy	Summer shoulder energy		Non-summer peak energy	shoulder	Non-summer off-peak energy	Rolling peak demand	Summer demand	Non-summer demand
		\$ pa	c/kWh	c/kWh	c/kWh	c/kWh	c/kWh	c/kWh	c/kWh	c/kWh	c/kWh	\$/kVA pa	\$/kW/month	\$/kW/month
Large low voltage	LLV	✓		✓	✓							✓		
Mak college	HV	✓		✓	✓							✓		
High voltage	HVD	✓		✓	✓							✓		
Sub-transmission	ST	✓		✓	✓		•					✓		

### A.3 Tariff charging windows

### A.3.1 Low voltage residential tariffs

Figure A.1 Low voltage residential charging windows

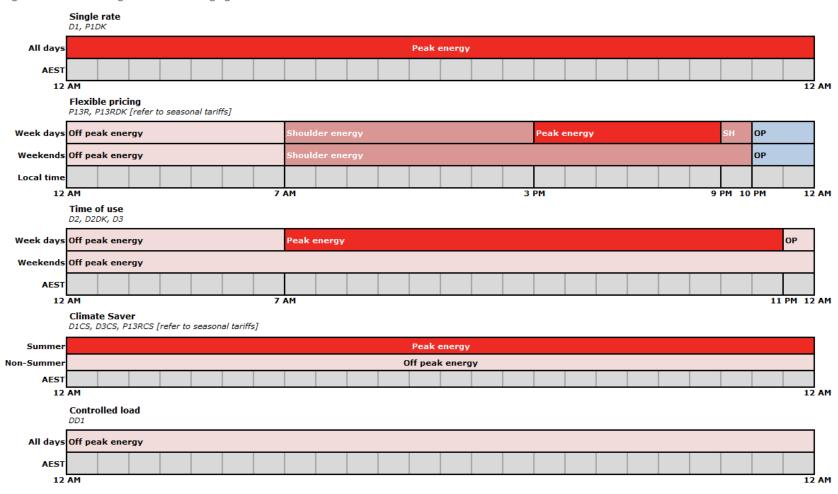


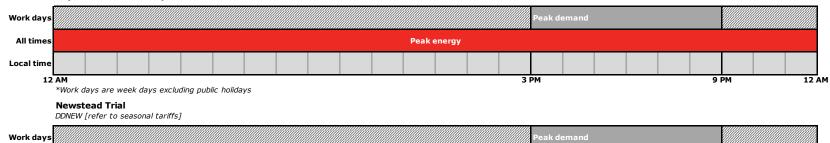
Figure A.1 Low voltage residential charging windows (continued)



**Local time** 

12 AM

Cost-reflective
DD [refer to seasonal tariffs]



\*Work days are week days excluding public holidays

12 AM

### A.3.2 Low voltage small business tariffs

Figure A.2 Low voltage small business charging windows


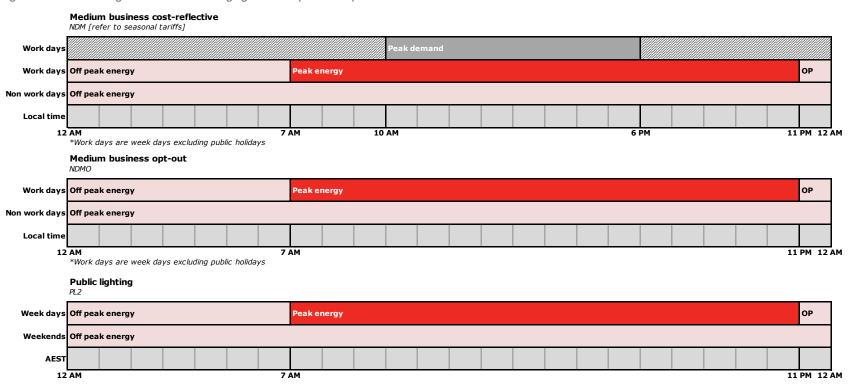
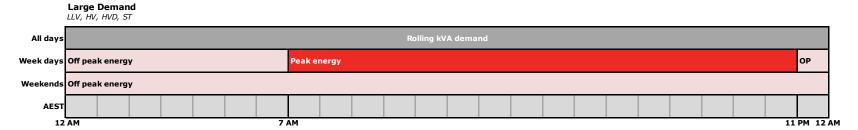


Figure A.2 Low voltage small business charging windows (continued)



#### Large commercial tariffs A.3.3

Figure A.3 Large commercial customers charging windows



### A.3.4 Seasonal windows

Figure A.4 Seasonal windows

## Flexible pricing tariffs - Residential and Commercial P13R, P13RDK, P14G

Season		Nor	n-sumi	ner		S	umme	r		Non-sı	ımmer	
Month	Jul	Aug	Sep	Oct	Nov	Dec	Jan	Feb	Mar	Apr	May	Jun

#### Climate Saver tariffs - residential

D1CS, D3CS, P13RCS

Season		Non-sı	ummei	•		s	umme	r		Nor	n-sumi	ner
Month	Jul	Aug	Sep	Oct	Nov	Dec	Jan	Feb	Mar	Apr	May	Jun

## Cost-reflective tariffs - Residential and Commercial DD, DDNEW, NDD, NDM

Season		Nor	n-sumi	ner			Sum	mer		Nor	n-sumi	ner
Month	Jul	Aug	Sep	Oct	Nov	Dec	Jan	Feb	Mar	Apr	May	Jun

### Tariff eligibility for new & existing customers

Table A. 8 Tariffs available to new and existing residential customers in 2020

Tariff code	Tariff description	Supply voltage (V) <sup>(1)</sup>	Energy threshold (MWh/a)	Eligible customers
GENR13	Embedded generation	N/A	N/A	<ul> <li>Must have an interval meter</li> <li>May be required for Feed-In tariffs (FiT), refer to retailer for details</li> </ul>
D1	Residential single rate	<1,000	< 60	This is the default tariff for greenfield new connections not located in the Docklands where the retailer does not specify an alternative open tariff
P1DK	Residential single rate - Docklands			<ul> <li>1-phase residential customers connected in the Docklands area</li> <li>This is the default tariff for greenfield new connections in the Docklands area where the retailer does not specify an alternative open tariff</li> </ul>
P13R	Flexible pricing - residential	-		<ul> <li>Residential customers not connected in Docklands area.</li> <li>Requires an active market interval read meter</li> </ul>
P13RDK	Flexible pricing – residential - Docklands			<ul> <li>Residential customers connected in the Docklands area</li> <li>Requires an active market interval read meter</li> </ul>
DD	Residential Demand Tariff	1		Requires an active market interval read meter
DD1	Dedicated Circuit	<1,000	< 60	<ul> <li>Residential customers with dedicated circuit connected to a controlled load</li> <li>1-phase electric hot water service with a total load of &lt;30 amps.</li> <li>Available to customers on a residential single rate tariff and residential demand tariff</li> <li>Switching Times: Typically switching times will occur between 11pm and 7am. These times may vary depending on localised demand management activities.</li> </ul>
				Slab heating
				<ul> <li>Typically switching times will occur between 11pm and 7am. These times may vary depending on localised demand management activities.</li> </ul>
				An afternoon boost between 1pm and 4pm may occur during winter.
DDNEW	Newstead Residential Trial			<ul> <li>Requires an active market interval read meter</li> <li>Restricted to residential customers located in postcode 3462</li> </ul>

Table A. 9 Tariffs available to new and existing small commercial customers in 2020

Tariff code	Tariff description	Supply voltage (V) <sup>(1)</sup>	Energy threshold (MWh/a)	Eligible customers
ND1	Non-residential single rate	<1,000	< 60	Non-residential customers or builder's temporary supplies No controlled load
NDD	Non-residential Demand Tariff			Non-residential customers or builder's temporary supplies     Requires an active market interval read meter
P14G	Non-residential flexible pricing			Requires an active market interval read meter
NDM	Medium business cost- reflective	<1,000	> 60	Non-residential customers or builder's temporary supplies     Requires an active market interval read meter
NDMO	Medium business opt-out	N/A	< 160	<ul> <li>Non-residential customers or builder's temporary supplies</li> <li>Requires an active market interval read meter</li> <li>Customer has opted out of a retail demand tariff</li> </ul>
PL2	Unmetered Supplies / Public Lighting	<1,000	N/A	<ul> <li>Customers with an approved unmetered load</li> <li>Public Lighting to a public lighting customer</li> <li>Note: New customer connections are required to install a load-limiting device</li> </ul>

Table A. 10 Tariffs available to new and existing large commercial customers in 2020

Tariff code	Tariff description	Supply voltage (V) <sup>(1)</sup>	Energy threshold (MWh/a)	Eligible customers
LLV	Large low voltage (kVA demand tariff)	<1,000	N/A	Billed demand is the maximum kVA over a 12 month rolling period Interval meter capable of recording E, Q, B, K data stream
HV	High voltage (kVA demand tariff)	≥1,000 and <66,000	N/A	Billed demand is the maximum kVA over a 12 month rolling period Interval meter capable of recording E, Q, B, K data stream
HVD	High Voltage Dockland (kVA demand tariff)			<ul> <li>High voltage customers connected to the Docklands area</li> <li>Billed demand is the maximum kVA over a 12 month rolling period</li> <li>Interval meter capable of recording E, Q, B, K data stream</li> </ul>
ST	Sub-transmission (kVA demand tariff)	≥66,000	N/A	<ul> <li>Sub-transmission voltage customers</li> <li>Billed demand is the maximum kVA over a 12 month rolling period</li> <li>Interval meter capable of recording E, Q, B, K data stream</li> </ul>

Note: (1) The supply voltage is the first minimum criteria a customer must satisfy to be eligible for each tariff. Where a customer requests to transfer from a capacity based tariff to an energy based tariff and the customer is capable of a greater supply capacity than the energy based tariff allows for, then a supply capacity control device is to be installed by the customer before the tariff reassignment can occur.

<sup>(2)</sup> Connection capacity is the determining factor in tariff selection not actual capacity

### A.5 Tariffs limited to previously assigned customers

Table A. 11 Tariffs limited to previously assigned residential customers

Tariff code	Tariff description	Supply voltage (V) <sup>(1)</sup>	Energy threshold (MWh/a)	Eligible customers
PFIT	Premium Feed-in tariff	N/A	N/A	<ul> <li>Must have a compliant meter</li> <li>Produces electricity from a qualifying photovoltaic generation unit</li> <li>Has a nameplate generation capacity &lt;= 5kW</li> <li>Is not a part of an embedded network</li> <li>Customers taking up this tariff will have their GP&amp;L load remain on its existing tariff unless otherwise advised by the retailer to move to an existing open tariff. If the customer has a controlled load hot water or slab heating then the customer will be automatically transferred to a ToU tariff</li> <li>Must meet other legislative eligibility criteria(3)</li> </ul>
GENR	Embedded generation (non PFiT)	N/A	N/A	<ul> <li>Must have a compliant meter.</li> <li>May be required for Feed-In tariffs, refer to your retailer for details</li> </ul>
D2	Residential Two Rate 5d	<1,000	< 60	<ul> <li>Existing residential customers who requested a 2-rate tariff</li> <li>Existing customers are allowed 1 phase electric hot water services with a total load of &lt; 30 amps</li> <li>Existing customers are allowed slab heating and heat banks.</li> </ul>
D2DK	Docklands Two Rate 5d			Existing 1-phase residential customers connected in the Docklands area.
D3	Residential Interval			Existing Residential customers not in Docklands area

Table A. 13 Tariffs limited to previously assigned residential customers (continued)

Tariff code	Tariff description	Supply voltage (V) <sup>(1)</sup>	Energy threshold (MWh/a)	Eligible customers
D1CS	Climate Saver	<1,000	< 60	<ul> <li>This tariff is "stapled" to the primary tariff D1, the conditions applicable to D1 also apply to this tariff</li> <li>Must be on an existing Climate Saver tariff</li> <li>Existing residential customers only (non-docklands)</li> <li>Requires an active market interval read meter</li> </ul>
D3CS	Climate Saver Interval			<ul> <li>This tariff is "stapled" to the primary tariff D3, the conditions applicable to D3 also apply to this tariff</li> <li>Must be on an existing Climate Saver tariff</li> <li>Existing residential customers only (non-docklands)</li> <li>Requires an active market interval read meter</li> </ul>
P13RCS	Climate Saver – Flexible Pricing			<ul> <li>This tariff is "stapled" to the flexible pricing parent tariff P13R, the conditions applicab to P13R also apply to this tariff</li> <li>Must be on an existing Climate Saver tariff</li> <li>Existing residential customers only (non-docklands)</li> <li>Requires an active market interval read meter</li> </ul>
D1CS D3CS P13RCS	Note applicable to all Climate Saver tariffs			Residential customers with dedicated circuit connected to a reverse-cycle air-conditioning load  Notes: Dedicated circuit must include a primary reverse-cycle air-conditioner (RCAC) load with the following specification:  must be split system and have a minimum output capacity of 4.0kW on the heating cycle must have a minimum 3 star rating according to the Australian Energy labelling program OR  ducted system or inverter technology system, regardless of star rating or whether they are a spilt system  provided primary RCAC meets requirements, any additional hard-wired RCAC or hard-wired electric heater may be connected to the dedicated circuit

Table A. 12 Tariffs limited to previously assigned small commercial customers

Tariff code	Tariff description	Supply voltage (V) <sup>(1)</sup>	Energy threshold (MWh/a)	Eligible customers
ND2	Non-Residential Two Rate 5d	<1,000	< 60	<ul> <li>Existing customers only</li> <li>Existing customers are allowed 1 phase electric hot water services with a total load of &lt; 30 amps</li> </ul>
ND3	Non-Residential Two Rate 7d			Existing customers only
ND5	Non-Residential Interval			<ul> <li>Existing customers only</li> <li>Non-residential customers not connected in Docklands area</li> <li>Builder's temporary supply</li> </ul>

Notes: (1) The supply voltage is the first minimum criteria a customer must satisfy to be eligible for each tariff. Where a customer requests to transfer from a capacity based tariff to an energy based tariff and the customer is capable of a greater supply capacity than the energy based tariff allows for, then a supply capacity control device is to be installed by the customer before the tariff reassignment can occur.

<sup>(2)</sup> Connection capacity is the determining factor in tariff selection not actual capacity.

<sup>(3)</sup> Eligibility criteria as specified in the Electricity Industry Amendment (Premium Solar Feed-in Tariff) Act 2009

#### A.6 Further information on kVA demand

The following section outlines the kVA tariff policy which involves the calculation of 12-month rolling maximum demand, which applies to large low voltage, high voltage and sub-transmission customers.

#### A.6.1 Calculation of the kVA demand tariff for a monthly bill

Table A. 13 Calculation of the kVA demand tariff for monthly bill

kVA tariff components	Calculation
Fixed charge	Annual charge (\$) × number of days in month / number of days in the year
Demand charge	(\$ per kVA pa x 12 month rolling maximum kVA) / 12
Peak usage charge	cents per peak kWh x peak kWh in month / 100
Off peak usage charge	cents per off-peak kWh x off-peak kWh in month / 100

#### A.6.2 Rolling demand

If there is a full 12 month history of the customer's consumption data, the rolling 12-month maximum kVA demand will take effect immediately looking back 12 months.

Demand for greenfield sites will be measured from energisation date to the end date of the bill, until 12 months of history is available when it will revert to a 12-month rolling demand.

#### A.6.3 Demand exclusions

The exclusion of temporary increases in demand from the 12-month rolling maximum demand charged to the customer at a supply point will be considered at our discretion. For example if there is a specific, short term need, such as commissioning a new plant. The customer must apply in advance for a temporary increase in demand to be excluded from the supply point's 12-month rolling maximum demand charge.

Large customers that have moved into a premise will automatically continue to have their maximum demand charge based on the 12-month rolling maximum demand. If a customer wishes to exclude the previous customer's demand, they will need to apply to us.

#### A.6.4 Power factor correction

Customers installing power factor correction equipment will need to be cognisant of their obligations under the Victorian Electricity Distribution Code to keep harmonic distortion and power factor within prescribed levels. Power factor correction equipment has the potential to exacerbate harmonic distortion and can cause a leading power factor during times of low demand if the equipment is not designed properly.

If a customer installs power factor correction equipment, they may apply for their 12-month rolling maximum demand to be calculated from the date of commissioning of the equipment. This will only be granted where there is an observable improvement in power factor. Seasonal demand profiles will also be taken into account.

# B Alternative control service charges

Alternative control services are a set of activities provided by us that fall under a particular form of regulation due to their monopoly or semi-monopoly nature.

Alternative control services are:

- ancillary network services;
- · public lighting operating and maintenance services; and
- metering coordinator services.

We endeavour to perform all alternative control services within normal business hours, however if a circumstance arises where after hours activities are required, this work can only be undertaken where resources are available. The charge applicable will be based on the resource utilised. After hours work includes weekends and public holidays.

All prices are exclusive of GST.

Table B. 1 Overview of hours

Hours of Operation	Details
Business hours	8am-5pm Monday to Friday (excluding public holidays) <sup>(1)</sup>
After hours	All other times and only where resources are available (1)

Note: (1) Times for de-energisation of existing connections and re-energisation differ from these times

The following sections list and describe the various charges classified as fee based and quoted alternative control services which apply throughout the area served by us.

#### **Ancillary Network services**

Ancillary network services are non-routine types of services which are provided to individual customers on an 'as needs' basis. Ancillary network services are divided into two subclasses:

- · fee based; and
- · quoted services.

#### **B.1** Fee based Ancillary Network services

#### **B.1.1** Ancillary Network Service charges

The scope of these services are relatively fixed in nature and are levied on a per activity basis.

The charges for each ancillary network service apply where uninhibited site access is granted. If access to the site is restricted then a service truck may be required therefore attracting a service truck fee.

#### B.1.2 New Connection - where we are the metering coordinator

A combined connection and metering service is provided by us as both the electricity distributor and the Metering Coordinator. We are therefore responsible for the metering.

This charge applies when a customer with a supply point with fuses less than 100 amps requiring single or multiphase Direct Connected Metering moves into a new premises and requests supply. Different charges apply depending on whether the meter is single or multi-phase and whether the service is provided during or after business hours.

This charge also applies when a customer with a supply point with fuses greater than 100 amps and requiring multi-phase CT Metering moves into a new premises and requests supply. Different charges apply depending on whether the service is provided during or after business hours. Note: This fixed charge is separate and additional to quoted charges for augmentation works and Service and Installations Rules (SIR) Compliance Inspection as per *Routine connections – customers above 100 amps*.

Charges apply where a request is made for a new supply connection at a specified address (including unmetered supply sites), except where the supply is for security lighting (also known as watchman lighting). This charge also applies where a builder wishes to provide permanent or temporary supply to new properties under construction.

On occasions when a 'builders temporary supply' is installed and subsequently replaced with a permanent supply each new-connection is considered a distinct site visit and separate new-connection charges are applied, the first to the builder for establishing a new-connection for which the builder uses supply for construction purposes and a second new-connection charge to the customer for connecting the supply. This charge includes the removal/ disconnection of the overhead service / underground cable and meter supplying the temporary supply pole where applicable.

An additional attendance charge in the form of a wasted truck visit charge is applied in those situations where we have been to the site and returned to complete works that have been delayed due to the fault of the responsible party or their representative. Where an application for supply is made and the site is found to be defective, the wasted truck visit charge will be applied.

#### **B.1.3** New Connection - where we are not the metering coordinator

A connection service is provided by us as the electricity distributor, where we are not the Metering Coordinator. We are therefore not responsible for the metering. Therefore the charges do not include the costs for installing a meter.

This charge applies when a customer with a supply point with fuses less than 100 amps requiring single or multiphase Direct Connected Metering moves into a new premises and requests supply. Different charges apply depending on whether the service is provided during or after business hours.

This charge also applies when a customer with a supply point with fuses greater than 100 amps and requiring multi-phase CT Metering moves into a new premises and requests supply. Different charges apply depending on whether the service is provided during or after business hours. Note: This fixed charge is separate and additional to quoted charges for augmentation works and SIR Compliance Inspection as per *Routine connections* – *customers above 100 amps*.

Charges apply where a request is made for a new supply connection at a specified address (including unmetered supply sites), except where the supply is for security lighting (also known as watchman lighting). This charge also applies where a builder wishes to provide permanent or temporary supply to new properties under construction.

On occasions when a 'builders temporary supply' is installed and subsequently replaced with a permanent supply each new-connection is considered a distinct site visit and separate new-connection charges are applied, the first to the builder for establishing a new-connection for which the builder uses supply for construction purposes and a second new-connection charge to the customer for connecting the supply. This charge includes the removal/ disconnection of the overhead service / underground cable and meter supplying the temporary supply pole where applicable.

An additional attendance charge in the form of a wasted truck visit charge is applied in those situations where we have been to the site and returned to complete works that have been delayed due to the fault of the responsible party or their representative. Where an application for supply is made and the site is found to be defective, the wasted truck visit charge will be applied.

#### **B.1.4** Contestable Meter / NMI Investigation

A competitive meter investigation charge applies when a request is received by us as the electricity distributor to investigate the competitive metering at a given supply point. A need to investigate can arise in a number of situations, such as:

- wiring transposition investigation;
- contestable metering investigation; and
- meter tampering or bypass.

#### **B.1.5** Manual De-energisation of existing connections

A disconnection (includes disconnections for non-payment (**DNP**)) charge applies when a request for fuses less than 100 amps are de-energised by a field visit. The service requires that all supply assets remain at the customer's installation.

If at the time of disconnection it is discovered that the installation has been damaged or is defective and will be unsafe to energise, other charges may be applicable once the defect is repaired. These charges will be based on the nature of the works required.

In a normal instance a de-energisation is performed by a special reader. However, there are scenarios where a service truck visit may be required and accordingly a service truck visit charge will be applied.

Some examples where a truck or other resource may be required include:

- special reader resource is not available after hours and an alternative time is not acceptable to the customer;
- no access to distribution equipment metering and main fuse, including a veranda restricting access to the main fuse;
- no isolation point, necessitating disconnection at the pole;
- multiple NMIs fused at a common isolation point;
- current transformer (CT) metered site;
- isolation point in restricted area substation; or
- safety disconnection for non-prescribed electrical works.

Where the request for disconnection is received by us before 3pm, the disconnection will occur within 2 business days or the earliest permissible day thereafter.

#### **B.1.6** Manual Re-energisation

A re-energisation charge applies when a request is received to re-energise a supply point for fuses less than 100 amps are re-energised by a field visit.

Three options for re-energisation are available:

- reconnections (same day) business hours only;
- reconnections (incl. customer transfer) business hours; and
- reconnections (incl. customer transfer) after hours.

If the reconnection is required on the same day and we receive the request before 3pm, the 'reconnections (same day) business hours' charge will be applied and the reconnection will occur that day.

If the reconnection is required on the same day as requested and received by us between 3pm and 9pm the 'reconnections (incl. customer transfer) after hours' charge is applied.

If the reconnection is required for the next business day and we receive the request before 3pm on the previous business day the 'reconnections (incl. customer transfer) business hours' charge is applied.

In the instance that a customer does not provide reasonable access or where equipment is not in a reasonable state, the customer will be charged for the requested service however, supply will not be re-energised. Before the service can be provided, the customer may need to undertake rectification works. When the issue(s) have been resolved another request will need to be raised and a new charge will apply.

In a normal instance a re-energisation is performed by a special reader. However, there are scenarios where a service truck visit may be required and accordingly a service truck visit charge will be applied.

Some examples where a truck or other resource may be required include:

- special reader resource is not available after hours and an alternative time is not acceptable to the customer;
- no access to distribution equipment metering and main fuse, including a veranda restricting access to the main fuse;
- no isolation point is available, therefore requiring disconnection at the pole;
- multiple NMIs fused at a common isolation point;
- CT metered site;
- isolation point in restricted area substation; or
- safety reconnection for non-prescribed electrical works.

The charge will not be applied when:

- the customer changes retailer on a scheduled read; or
- the customer changes name; and
- a field visit is not necessary.

#### B.1.7 Wasted attendance – not distributor fault (servicing)

The wasted attendance charge will apply where we receive a request for a service truck and:

- the servicing crew arrives to find the site is not ready for the scheduled work within 15 minutes of arriving;
- the truck attendance is no longer required once on site;
- 24 hours notice is not provided for a cancellation;
- the site is locked with a non-industry lock;
- asbestos removal or warning on site;
- scaffolding obstructs the meter position prohibiting the installation of an overhead service;
- non adherence to VESI Service and Installation Rules; or
- other issues associated with safety assessment of the site.

A wasted truck visit charge will apply where we receive a request for a service truck to complete an abolishment <100 amps or abolishment >100 amps and one of the events above occurs.

Once the site is ready for the service truck visit, another appointment needs to be booked and the normal service truck visit charge applies.

Business hours and after hours charges apply where appropriate.

#### **B.1.8** Service truck visit (servicing)

Service truck visit charges apply when a service crew is requested for up to an hour in a number of circumstances including:

- disconnection of complex site (refer Manual De-energisation of existing connections);
- reconnection of complex site (refer Manual Re-energisation);
- · metering additions or alternations; and
- shutdowns.

Larger scale works will be charged through a quoted service 'after hours truck by appointment' charge (refer to After hours truck by appointment). Where the job unexpectedly exceeds 1 hour, additional half hourly intervals will be charged up to two hours.

A service truck visit charge is not applicable to an appointment made to upgrade a basic meter site to a CT meter site. In this situation a quoted service charge will apply.

Customers are not charged when a service truck is sent to attend emergency and fault calls, unless the customer is clearly at fault, for example, not checking that main switch or safety switch is on.

In the instance where a service truck visit is requested and the truck arrives to find the site is not ready for work to be carried out then a wasted attendance charge will apply (refer to Wasted attendance – not distributor fault (servicing)).

#### **B.1.9** Access to meter data

The access to meter data charge applies when a request is received from a customer more than four times in any given 12 month period; or in a different manner or form than specified in the Australian Energy Market Operator (**AEMO**) metering data provision procedures; or by a customer authorised representative as part of a request for information about more than one customer.

Table B. 2 Fee based Ancillary Network services (nominal, GST exclusive)

Section reference	Alternative control service	Business hours \$	After hours \$	
B.1.4	Contestable Meter / NMI investigation	424.88	486.75	
B.1.6	Manual Re-energisation (incl. customer transfer)	56.05	247.59	
B.1.6	Manual Re-energisation (same day)	91.35	N/A	
B.1.5	Manual De-energisation (existing connections)	59.59	N/A	
B.1.5	Manual De-energisation (disconnection for non-payment)	59.59	N/A	
B.1.9	Access to meter data	50.00	N/A	
B.1.8	Service truck visit (Servicing)	669.48	804.57	
B.1.7	Wasted truck visit (Servicing)	368.25	425.49	
New Connection w	here we are the metering coordinator			
B.1.2	Single phase	536.30	601.07	
B.1.2	Multi-phase DC	664.19	728.94	
B.1.2	Multi-phase CT	2,600.59	3,225.37	
New Connection where we are not the metering coordinator				
B.1.3	Single phase	501.62	560.34	
B.1.3	Multi-phase DC	629.50	688.21	
B.1.3	Multi-phase CT	2,224.19	2,523.30	

#### **B.2 Quoted Ancillary Network services**

Quoted ancillary network services are charges levied on a time and materials basis where the services are highly variable. The following is considered to be quoted services:

- routine connections customers > 100 amps;
- supply abolishment >100 amps;
- rearrangement of network assets at customer request, excluding alteration and relocation of existing public lighting assets;
- audit design and construction;
- specification and design enquiry;
- elective underground where above ground service currently exists;
- damage to overhead service cables caused by high load vehicles;
- high load escorts lifting overhead lines;
- covering of low voltage mains for safety reasons;
- after hours truck by appointment; and
- reserve feeder maintenance.

Labour rates on which quotes are based on include:

- skilled electrical worker (BH & AH); and
- support staff.

All quoted services are based on the greater of actual hours worked or minimum chargeable hours, multiplied by the approved labour rates plus materials used and contractor charges.

#### **B.2.1** Routine connections – customer above 100 amps

A routine connections quoted service charge is applied when customers > 100 amps request a routine connection. This connection is only applicable if the requested supply capacity including the number of requested phases is available. The connection only requires an overhead service or the termination of consumer underground mains in an existing customer connection facility. Any work to provide augmentation either to provide capacity or to extend the network is requested and charged separately as a negotiated connection. Work contracted as a negotiated connection must be completed before a routine connection above 100 amps can occur.

Customers moving from direct connect metering to CT metering due to an increase in load on site will attract a quoted service for the removal of the direct connect meter and service for a new CT site connection. This is in addition to the augmentation project costs to upgrade the supply assets in the street to supply the additional load.

Charges apply where a request is made for a new supply connection at a specified address (including unmetered supply sites), except where the supply is for security lighting (also known as watchman lighting). This charge also applies where a builder wishes to provide permanent or temporary supply to new properties under construction.

For new premises an additional charge will apply for the checking of the installation for compliance to SIR and other related Connection Standards. Further, it does not include inspection of prescribed works for the purpose of issuing of a Certificate of Electrical Safety (**CES**); this should be organised by a Registered Electrical Contractor (**REC**). Separate charges will apply for additional truck or field officer visits to complete connection works.

In some circumstances traffic management will be required to comply with the Roads Management Act to provide the requested services. We can assist in arranging for traffic control and a pass through fee shall apply.

On occasions when a 'builders temporary supply' is installed and subsequently replaced with a permanent supply each new-connection is considered a distinct site visit and separate new-connection charges are applied, the first to the builder for establishing a new-connection for which the builder uses supply for construction purposes and a second new-connection charge to the customer for connecting the supply. This charge includes the removal/ disconnection of the overhead service / underground cable and meter supplying the temporary supply pole where applicable.

An additional attendance charge in the form of a wasted truck visit charge is applied in those situations where we have been to the site and returned to complete works that have been delayed due to the fault of the responsible party or their representative. Where an application for supply is made and the site is found to be defective, the wasted truck visit charge will be applied.

Where the determined maximum demand of any separately metered portion of an electrical installation exceeds 90 amps per active conductor, then CT metering will be required.

Customers moving from direct connect metering to CT metering due to an increase in load on site will attract a quoted service for the removal of the direct connect meter and service for a new CT site connection. This is in addition to the augmentation project costs to upgrade the supply assets in the street to supply the additional load.

#### B.2.2 Supply abolishments above 100 amps

The supply abolishment quoted service charge is applied when customers > 100 amps request a permanent removal of our supply assets. A separate charge applies per site.

### B.2.3 Rearrangement of network assets at customer request, excluding alteration and relocation of existing public lighting assets

This charge is applied when a customer requests capital work for which the prime purpose is to satisfy a customer requirement other than new or increased supply, other than where Guideline 14 is applied.

For example:

• customer removal or relocation of service wire to allow work on private installation.

#### B.2.4 Audit design and construction

This charge may be applied when either a third party requests or we deem it necessary to review, approve or accept work undertaken by a third party.

The charge may be applied in situations including, but not limited to:

- customer provided buildings, conduits or ducts used to house our electrical assets;
- customer provided connection facilities including switchboards used in the connection of an electricity supply to their installation;
- any electrical distribution work completed by a Powercor approved contractor that has been engaged by a customer under Option 2 provisions;
- provision of system plans and system planning scopes, for Option 2 designers; and
- reviewing and/or approving plans submitted by Option 2 designers.

The charge may also be applied if we are requested to assess a contractor seeking VEDN or Option 2 contractor accreditation.

#### B.2.5 Specification and design enquiry

This charge may be applied where we determine an element of detailed design is required to fairly assess the costs so that an offer for connection services can be issued to the customer.

The charge is considered appropriate if uncertainty exists with respect to matters including, but not limited to:

- the route of the network extension required to reach the customer's property;
- the location of other utility assets;
- environmental considerations including tree clearing; and
- obtaining necessary permits from State and local government bodies.

The charge may also be applied where a customer requests us to provide information to assist them to undertake feasibility studies or to provide budget estimates.

#### B.2.6 Elective underground where above ground service currently exists

This charge applies when a customer with an existing overhead service requests an underground service, other than where Electricity Industry Guideline 14 is applied.

#### B.2.7 Damage to overhead service cables caused by high load vehicles

This charge is applies to an identifiable third party when overhead service cables require repairing because they have been damaged by high load vehicles pulling down cables.

#### B.2.8 High load escorts – lifting overhead lines

This charge applies when a third party requires safe clearance of overhead lines to allow high load vehicles to pass along roads.

#### **B.2.9** Covering of low voltage mains for safety reasons

This charge applies when customers request coverage of power lines for safety reasons. The charge applied will depend on the time taken to perform the service. Differing charges can arise as a result of the type of line being covered; street mains (two wires or all wire) or service cables.

#### B.2.10 After hours truck by appointment

This charge is applied to larger scale works requiring an after-hours service truck appointment.

Examples of types of works include:

- disconnection of complex site (refer to section for manual de-energisation of existing connections);
- reconnection of complex site (refer to section for manual re-energisation);
- metering additions or alterations; and
- shutdowns (includes preparation works).

#### B.2.11 Reserve feeder maintenance

The reserve feeder maintenance charge applies when a customer requests continuity of electricity supply should the feeder providing normal supply to their connection experience interruption.

The reserve feeder capacity is made available from an alternative feeder that has the available capacity to facilitate the requirements that the customer has nominated. The feeder facilitating reserve capacity may emanate from another zone substation or an alternative bus from the same zone substation facilitating electricity supply to the substation on the customer site.

The fee covers the operation and maintenance of the service, it does not include the capital required to implement or replace the service as this is covered in the connection agreement. The reserve feeder service will not be available to new customers.

Table B. 3 Quoted services labour rates (nominal, GST exclusive)

Alternative control charges	Business hours \$	After hours \$
Skilled electrical worker <sup>(1)</sup>	134.63	158.10
Support staff <sup>(1)</sup>	76.14	N/A

Note: (1) Quoted service labour categories include labour costs directly incurred in the provision of the service. An additional 31.36% will be applied to the direct labour rates for labour on-costs, fleet on-costs and overheads.

#### B.3 Public lighting services

Charges apply for public lighting services provided to public lighting customers in accordance with the Victorian Public Lighting Code. The following services are included:

- operation of public lighting assets; including handling enquiries and complaints about public lighting and dispatching crews to repair public lighting assets; and
- maintenance, repair and replacement of public lighting assets.

Where a public lighting customer requests the replacement of a light with another light of a different type, then the activities required to fulfil this request fall outside of general OM&R activities. In this circumstance the following charges (rebates) are applied:

- replacement luminaire WDV recovery (charge);
- replacement luminaire avoided costs (rebate); and
- installation costs of new lights (a negotiated service).

Table B. 4 Public lighting services fee based (nominal, GST exclusive)

Public lighting charges	Annual charge (\$)
Replacement luminaire - WDV recovery	114.65
Replacement luminaire - avoided costs	-29.16
Mercury vapour 50 watt	78.70
Mercury vapour 80 watt	56.62
Mercury vapour 125 watt	76.44
Mercury vapour 250 watt	79.86
Mercury vapour 400 watt	92.47
Sodium 150 watt	103.28
Sodium 250 watt	105.08
Sodium 400 watt	139.75
Metal halide 70 watt	120.03
Metal halide 150 watt	137.36
Metal halide 250 watt	139.75
T5 2X14W	40.18
T5 2X24W	39.53
Compact Fluoro 32W	38.62
Compact Fluoro 42W	38.62
Category P LED Standard Output	25.63
Category P LED High Output	25.63

#### **B.4** Metering Coordinator services

As at 1 December 2017, the responsible person role is replaced by the metering coordinator role. We are the metering coordinator for types 5, 6 and 7 meters. We are responsible for metering coordinator services associated with types 5, 6 and 7 meters which are installed in residential and small commercial premises consuming up to 160 MWh per annum. The services provided in relation to these meters include:

- meter provision includes purchasing meters and installing these meters at the customer's premise;
- meter maintenance includes inspecting, testing, maintaining and repairing meters;
- meter replacement replacement of a meter and associated equipment, at a site with existing metering
  infrastructure, with a modern equivalent where the meter has reached the end of its economic life;

- meter reading and data services includes collection, processing, storage and delivery of metering data to
  other participants for billing and market settlement purposes and the management of the relevant National
  Meter Identifier (NMI); and
- meter communications includes maintaining and installing communication devices required to operate the
  mesh radio network and management of the day to day operation of the meter communications systems
  including meter data delivery, testing, fault detection, investigation and resolution.

The fee based ancillary services charges that fall under metering include:

- meter provision charges;
- · manual meter reading charge; and
- metering coordinator alternative control services.

The charges for each Metering Coordinator service apply where uninhibited site access is granted. If access to the site is restricted then a service truck may be required therefore attracting a service truck fee.

#### **B.4.1** Meter Provision charges

Meter provision charges are applied to all meters. This charge covers the cost of maintaining, operating and replacing the meter once it has reached the end of its economic life, as well as the collection, processing and delivery of meter data to market participants. The charge varies depending on the meter installed.

#### B.4.2 Manual meter reading charge

This charge applies to customers who have elected not to have their manually read meter replaced with a remotely read AMI meter.

#### **B.4.3** Meter exit fee

The meter exit fee is charged for each meter at a premises which is converted to an embedded network.

#### B.4.4 New Connection - where we are the metering coordinator

A combined connection and meter installation service is provided by us as both the electricity distributor and the Metering Coordinator. We are therefore responsible for the metering.

#### **B.4.5** Meter investigation

A meter investigation charge applies when a request is received to investigate the Metering Coordinator's metering at a given supply point. A need to investigate can arise in a number of situations, such as:

- interval data analysis;
- meter malfunction;
- wiring transposition investigation; and
- meter tampering or bypass.

#### **B.4.6** Meter testing

A meter testing charge applies when a request is made to test the accuracy of a Metering Coordinator's meter at a given supply point. Different charges apply depending on the type of meter being tested, if it is the first or subsequent meter and whether the meter is single or multi-phase and whether the service is provided during or after business hours.

#### **B.4.7** Special meter reading

The special meter reading charge applies when a request for a special meter read is to be performed by a field visit outside the scheduled meter reading cycle. Where customers have multiple metering installations, such as

farms and units, a separate charge applies to each meter on the property. This charge is only available during business hours.

#### B.4.8 Wasted attendance – not distributor fault (metering)

The wasted attendance charge will apply where we receive a request for a service truck and:

- the metering crew arrives to find the site is not ready for the scheduled work within 15 minutes of arriving;
- the truck attendance is no longer required once on site;
- 24 hours notice is not provided for a cancellation;
- the site is locked with a non-industry lock;
- asbestos removal or warning on site;
- scaffolding obstructing meter position;
- non adherence to VESI Service and Installation Rules; or
- other issues associated with safety assessment of the site.

A wasted truck visit will apply where we receive a request for a service truck to complete an abolishment <100 amps or abolishment >100 amps and one of the events above occurs.

Once the site is ready for the service truck visit, another appointment needs to be booked and the normal service truck visit charge applies.

Business hours and after hours charges apply where appropriate.

#### B.4.9 Service truck visit (metering)

Service truck visit charges apply when a metering crew is requested for up to an hour in a number of circumstances including:

- disconnection of complex site (refer to section for manual de-energisation of existing connections);
- reconnection of complex site (refer to section for manual re-energisation);
- · metering additions or alternations; and
- shutdowns.

Larger scale works will be charged through a quoted service 'after hours truck by appointment' charge (refer to After hours truck by appointment). Where the job unexpectedly exceeds 1 hour, additional half hourly intervals will be charged up to two hours.

A service truck visit charge is not applicable to an appointment made to upgrade a basic meter site to a CT meter site. In this situation a quoted service charge will apply.

Customers are not charged when a service truck is sent to attend emergency and fault calls, unless the customer is clearly at fault, for example, not checking that main switch or safety switch is on.

In the instance where a service truck visit is requested and the truck arrives to find the site is not ready for work to be carried out then a wasted attendance charge will apply (refer to Wasted attendance – not distributor fault (metering)).

#### **B.4.10** Remote reconfiguration

The remote reconfiguration charge applies when a request is received to reconfigure a smart meter and has the related infrastructure in place.

#### **B.4.11** Remote De-energisation

The remote de-energisation charge applies when a request is received to de-energise a customer that has smart metering and related infrastructure in place which is then used to remotely disconnect the customer from our network.

#### **B.4.12** Remote re-energisation

The remote re-energisation charge applies when a request is received to re-energise a customer that has smart metering and related infrastructure in place which is then used to remotely reconnect the customer to our network.

Table B. 5 Metering Provision charges (nominal, GST exclusive)

Metering charges	\$/NMI/p.a.
Single phase meter	67.30
Three phase direct connected meter	74.15
Three phase CT connected meter	123.90

Table B. 6 Manual meter reading charge (nominal, GST exclusive)

Manual meter reading charges	\$/read
Manual meter reading	49.22

Table B. 7 Metering exit fees (nominal, GST exclusive)

Metering exit fees	\$/NMI
AMI 1P	377.00
AMI 3P	467.15
AMI 3P CT	973.90
Basic or MRIM all	44.45

Source: AER

 Table B. 8
 Metering Coordinator Alternative Control Services (nominal, GST exclusive)

Section reference	Alternative control service	Business hours \$	After hours \$
B.4.5	Meter investigation	424.88	486.75
B.4.6	Meter accuracy test - single phase	469.09	538.67
B.4.6	Meter accuracy test - single phase additional meter	196.85	N/A
B.4.6	Meter accuracy test - multi phase	565.17	651.51
B.4.6	Meter accuracy test - multi phase additional meter	358.95	N/A
B.4.6	Meter accuracy test - CT	661.84	765.04
B.4.7	Special reading	49.22	N/A
B.4.9	Service truck visit (Metering)	669.48	804.57
B.4.8	Wasted truck visit (Metering)	368.25	425.49
B.4.10	Remote meter reconfiguration	58.35	N/A
B.4.12	Remote re-energisation	11.00	N/A
B.4.11	Remote de-energisation	11.00	N/A

## C Glossary

Table C.1 Glossary

Term	Definition
AEST	Australian Eastern Standard Time is 10 hours ahead of UTC
Active Market Interval Read Meter	A meter that records energy use over short intervals and communicates the data to the energy supplier and is operating in the national energy market as an interval meter
AMI	Advanced Metering Infrastructure
ARR	Annual revenue requirement
CES	Certificate of Electrical Safety
Controlled Load	The DNSP controls the hours in which the supply is made available
DMIS	Demand management incentive scheme
DNP	Disconnection for non-payment
DPPC	Designated pricing proposal charges
DUoS	Distribution use of system
Final decision	The Australian Energy Regulator's final decision determination 2016 to 2020, May 2016
FiT	Feed in Tariff
Flexible Pricing	Flexible pricing means different rates for electricity at different times of the day as defined by the Victorian Governments policy on ToU pricing
GP&L	General Power & Light
Guideline 14	Electricity Industry Guideline 14, Provision of Services by Electricity Distributors, 13 April 2004
JUoS	Jurisdictional scheme use of system
kVA, MVA	Kilovolt amperes and Megavolt amperes, units of instantaneous total electrical power demand. Usually the peak demand is referenced. See also PF for the relationship between power demand quantities
kVAr, MVAr	Kilovolt amperes (reactive) and Megavolt amperes (reactive) units of instantaneous reactive electrical power demand. Usually the peak demand is referenced. See also PF for the relationship between power demand quantities
kW, MW	Kilowatt and Megawatt, units of instantaneous real electrical power demand. Usually the peak demand is referenced. See also PF for the relationship between power demand quantities
kWh, MWh	Kilowatt hour and Megawatt hour, units of electrical energy consumption
Local Time	Daylight saving time in accordance with the Victorian Government's requirements
Low voltage (LV)	Equipment or supply at a voltage of 220 V single phase or 415 V, three phase
LRMC	Long Run Marginal Costs
Marginal Cost	The cost of providing a small increment of service. The Long Run Marginal Cost (LRMC) includes future investment; Short Run Marginal Cost (SRMC) considers only the costs involved without extra investment
NMI	National Meter Identifier
NUoS	Network use of system. The utilisation of the total electricity network in the provision of electricity to consumers (NUoS = DUoS + TUoS + JUoS)
OM&R	Operation, maintenance and replacement

Term	Definition
PFiT	Premium Feed-in tariff
Power factor (PF)	A measure of the ratio of real power to total power of a load. The relationship between real, reactive and total power is as follows:
	PF = Real Power (kW) / Total Power (kVA)
	Total Power $kVA = \sqrt{kW^2 + kVAr^2}$
Preliminary determination	The Australian Energy Regulator's preliminary distribution determination 2016 to 2020, October 2015
PTRM	Post tax revenue model
REC	Registered Electrical Contractor
Revenue cap	A form of regulatory control which limits the total revenue in a given period.
Rules	Australian Energy Market Commission, National Electricity Rules (NER)
STPIS	Service target performance incentive scheme
TAR	Total annual revenue
ToU	Tariff whereby charges (energy or demand) vary depending on time
Transmission Network	The assets and service that enable generators to transmit their electrical energy to population centres
TSS	Tariff structure statement
TUoS	Transmission Use of System
Unmetered supply	A connection to the distribution system which is not equipped with a meter and has estimated consumption. Connections to public lights, phone boxes, traffic lights and the like are not normally metered
WDV	Written down value

### D Compliance Checklist

Rule	Requirement	Relevant section	
Part I: Distribution Pricing Rules			
6.18.2	Pricing proposals		
6.18.2(b)	A Pricing Proposal must:		
6.18.2(b)(2)	Set out the proposed tariffs for each tariff class that is specified in the Distribution Network Service Provider's tariff structure statement for the relevant regulatory control period.	Appendix A.1	
6.18.2(b)(3)	Set out, for each proposed tariff, the charging parameters and the elements of service to which each charging parameter relates.	Appendix A.3 and A.4	
6.18.2(b)(4)	Set out, for each tariff class related to standard control services, the expected weighted average revenue for the relevant regulatory year and also for the current regulatory year	Chapter 3.1 and Attachment A	
6.18.2(b)(5)	Set out the nature of any variation or adjustment to the tariff that could occur during the course of the regulatory year and the basis on which it could occur	Chapter 3	
6.18.2(b)(6)	Set out how designated pricing proposal charges are to be passed on to customers and any adjustments to tariffs resulting from over or under recovery of those charges in the previous regulatory year	Chapter 3.1 and Attachment A	
6.18.2(b)(6A)	Set out how jurisdictional scheme amounts for each approved jurisdictional scheme are to be passed on to customers and any adjustments to tariffs resulting from over or under recovery of those amounts	Chapter 3.3 and Attachment A	
6.18.2(b)(7)	Demonstrate compliance with the Rules and any applicable distribution determination, including the Distribution Network Service Provider's tariff structure statement for the relevant regulatory control period	This Pricing Proposal	
6.18.2(b)(7A)	Demonstrate how each proposed tariff is consistent with the corresponding indicative pricing levels for the relevant regulatory year as set out in the relevant indicative pricing schedule, or explain any material differences between them	Chapter 3.5	
6.18.2(b)(8)	Describe the nature and extent of change from the previous regulatory year and demonstrate that the changes comply with the Rules and any applicable distribution determination	Chapter 3	
6.18.2(c)	The AER must on receipt of a pricing proposal from a Distribution Network Service Provider publish the proposal.	Noted	
6.18.2(d)	At the same time as a Distribution Network Service Provider submits a pricing proposal under paragraph (a), the Distribution Network Service Provider must submit to the AER a revised indicative pricing schedule which sets out, for each tariff and for each of the remaining regulatory years of the regulatory control period, the indicative price levels determined in accordance with the Distribution Network Service Provider's tariff structure statement for that regulatory control period and updated so as to take into account that pricing proposal.	Indicative pricing levels for 2021 are not required given 2021 is part of the 2021-2025 regulatory period.	

6.18.2(e)	Where the Distribution Network Service Provider submits an annual pricing proposal, the revised indicative pricing schedule referred to in paragraph (d) must also set out, for each relevant tariff under clause 6.18.1C, the indicative price levels for that relevant tariff for each of the remaining regulatory years of the regulatory control period, updated so as to take into account that pricing proposal.	As above
6.18.5	Pricing Principles	
6.18.5(e)	For each tariff class, the revenue expected to be recovered must lie on or between:	
6.18.5(e)(1)	An upper bound representing the stand alone cost of serving the retail customers who belong to that class; and	Chapter 3.1.4 - 3.1.6
6.18.5(e)(2)	A lower bound representing the avoidable cost of not serving those retail customers.	Chapter 3.1.4 - 3.1.6
6.18.5(f)	Each tariff must be based on the long run marginal cost of providing the service to which it relates to the retail customers assigned to that tariff with the method of calculating such cost and the manner in which that method is applied to be determined having regard to:	
6.18.5(f)(1)	The costs and benefits associated with calculating, implementing and applying that method as proposed;	Chapter 3.1.4 - 3.1.6
6.18.5(f)(2)	The additional costs likely to be associated with meeting demand from retail customers that are assigned to that tariff at times of greatest utilisation of the relevant part of the distribution network; and	Chapter 3.1.4 - 3.1.6
6.18.5(f)(3)	The location of retail customers that are assigned to that tariff and the extent to which costs vary between different locations in the distribution network.	Chapter 3.1.4 - 3.1.6
6.18.5(g)	The revenue expected to be recovered from each tariff must:	
6.18.5(g)(1)	Reflect the Distribution Network Service Provider's total efficient costs of serving the retail customers that are assigned to that tariff;	Chapter 3.1
6.18.5(g)(2)	When summed with the revenue expected to be received from All other tariffs, permit the Distribution Network Service Provider to recover the expected revenue for the relevant services in accordance with the applicable distribution determination for the Distribution Network Service Provider; and	Chapter 3.1
6.18.5(g)(3)	Comply with sub-paragraphs (1) and (2) in a way that minimises distortions to the price signals for efficient usage that would result from tariffs that comply with the pricing principle set out in paragraph (f).	Chapter 3.1
6.18.5(h)	A Distribution Network Service Provider must consider the impact on retail customers of changes in tariffs from the previous regulatory year and may vary tariffs from those that comply with paragraphs (e) to (g) to the extent the Distribution Network Service Provider considers reasonably necessary having regard to:	
6.18.5(h)(1)	the desirability for tariffs to comply with the pricing principles referred to in paragraphs (f) and (g), albeit after a reasonable period of transition (which may extend over more than one regulatory control period);	Chapter 3 and Appendix A.4, A.5

6.18.5(h)(2)	. •	Chapter 2 and Appendix A.4, A.5
6.18.5(h)(3)		Chapter 2 and Appendix A.4, A.5

### **E** Attachments

Table D.1 Attachments

Reference	Торіс	Final name	Confidential
Attachment A	Revenue Cap Compliance Model	Attachment A - 2020 Tariff Approval Model PAL.xlsm	No
Attachment B	Tariff Summary	Attachment B-2020 Tariff Summary PAL.xlsm	No
Attachment C	Alternative Control Services	Attachment C-2020 ACS Charges PAL.xlsx	No
Attachment D	Public lighting	Attachment D-2020 Public Lighting Charges PAL.xlsm	No
Attachment E	Standalone Avoidable LRMC Cost Model	Attachment E-2020 Standalone Avoidable LRMC PAL.xlsm	No